

Daily Derivatives & Market Report

CONTENTS

Page No.	Particulars
2	Market Summary
3	Nifty Futures – Derivatives Snap
4	Bank Nifty Futures – Derivatives Snap
5	Activity in Nifty Options
6	What do Nifty Technical suggest
7	Derivative Analysis
8	Disclaimer

Index Trend Analysis

Pivot(Daily)	Close	R2	R1	Pivot	S1	S2	Daily	Weekly	Monthly
Nifty	9104	9145	9124	9100	9079	9054	Sell	Sell	Buy
Sensex	29337	29469	29403	29322	29256	29175	Sell	Sell	Buy
Nifty Futures	9135	9177	9156	9126	9105	9076	Sell	Sell	Buy
Bank Nifty	21556	21814	21685	21578	21449	21342	Sell	Sell	Buy
CNX IT	9945	10126	10036	9969	9878	9811	Sell	Sell	Sell

Wednesday, April 19, 2017



Market Summary

Domestic Indices	Close	Points	% Chg
SENSEX	29336.5	17.47	0.06
NIFTY	9103.5	-1.65	-0.02
MIDCAP	14390.3	94.13	0.66
SMLCAP	14957.3	113.2	0.76
BSEFMC	9262.1	18.79	0.20
AUTO	21858.3	31.35	0.14
POWER	2315.8	46.31	2.04
REALTY	1837.4	26.87	1.48
BSE IT	9620.9	-32.73	-0.34
BANKEX	24574.7	-129.8	-0.53
OILGAS	14298.2	29.75	0.21
METAL	11100.6	61.35	0.56

Currency Futures	Close	Pre. Pts	% Chg
26-Apr-16 EUR-INR	69.34	69.12	0.39
26-apr-16 USD-INR	64.64	64.70	-0.07
26-Apr-16 GBP-INR	83.09	81.99	1.38
26-Apr-16 JPY-INR	59.35	59.41	-0.11

Advance/ Decline	Adv	Dec	Un Ch.
NSE	941	730	84
BSE	1563	1278	166

FII/DII Capital Mkt*	Buy	Sell	Net
FII	3778	4452	(673)
DII	2995	2469	526

*NOTE: - FII AND DII data figure is provisional

Market Commentary

Indian stock markets ended the range bound day of trade on a flat note as investors gauged the impact from British Prime Minister Theresa May's surprise decision to hold early elections. There was no major buying in any corner that could lift the markets and traders remained on sidelines ahead of the first-round presidential polls in France this weekend and amid brewing geopolitical tensions. Market participants also remained cautious with the report that IMF trimmed India's annual growth forecast by 0.4 percentage points to 7.2% for 2017, citing the temporary negative consumption shock induced by cash shortages and payment disruptions from the recent demonetization move. Adding the woes, India's largest software services exporter, Tata Consultancy Services (TCS) missed estimates on both the profit and revenue front with negative growth in the BFSI and retail segments. The company's net profit for the Q4 fell 2.5% sequentially to Rs 6,608 crore, while revenues declined 0.3% to Rs 29,642 crore. It's for the second consecutive guarter that it has underperformed Infosys.

On the global front, Asian markets ended mostly lower on Wednesday as investors fled to safer assets ahead of the French presidential election. France's presidential election is closely watched as the stakes for investors are high, with two anti-EU, anti-euro candidates among the four seen still in contention to make it to a second round two weeks after Sunday's ballot.

Market Turnover & FII Derivative Data

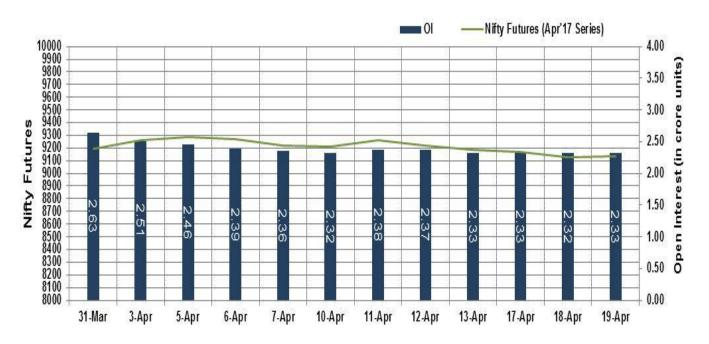
Market TO	Current	Previous	Net%
BSE CASH	3364	4297	(22)
NSE CASH	24069	28057	(14)
NSE FO	520740	630558	(17)

FII Derivatives	Buy	Sell	Net
Ind. Futures	1327	2354	(1027)
Ind. Options	40104	39297	807
Stk. Futures	7741	7472	269
Stk. Options	8144	8208	(64)

Wednesday, April 19, 2017



Nifty Futures

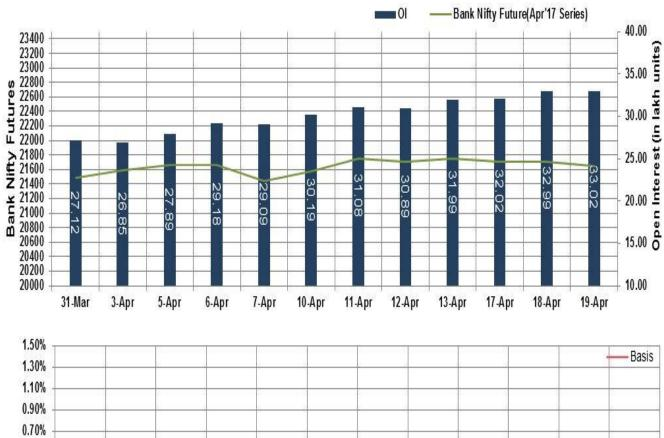




Wednesday, April 19, 2017



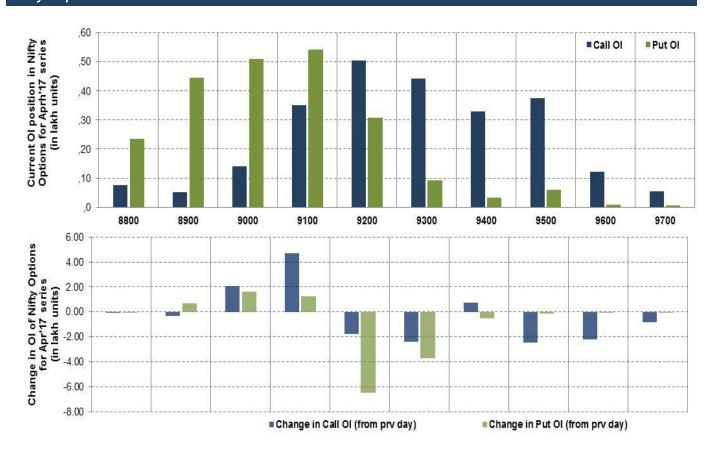
Bank Nifty Futures







Nifty Options



Note – Change in OI of Nifty Options refers to change from previous trading day Source-NSE, SIHL Derivatives Research (Institutional Equities)

- → Among Nifty calls 9,200 SP from the Apr month expiry was the most active call with a reduction of 0.17 million in open interest.
- → Among Nifty puts, 9,100 SP from the Apr month expiry was the most active put with an addition of 0.13 million open interests.
- → The maximum OI outstanding for Calls was at 9,200 SP (5.02mn) and that for Puts was at 9,100 SP (5.39mn).

Wednesday, April 19, 2017 5



Nifty Technical & Indices Levels



Nifty Cash prices have settled at 9103.5 down by 0.02% from its previous close. On the upper side prices are likely to trade higher till 9200 and 9250 levels, while lower side it has support of 9050 and 9000 levels. Intraday traders should be cautious and take position accordingly.

Wednesday, April 19, 2017 6



Fresh Longs ↑ Open Interest ↑ Pr							
Script	Prev. OI	Cur. OI	% Chg. OI	LTP	Price % Chg		
SUNTV	6,330,000	7,396,000	16.84	844.05	5.32		
CESC	5,673,800	6,435,000	13.42	896.75	4.03		
AMARAJABAT	2,113,800	2,297,400	8.69	873.65	1.87		
MUTHOOTFIN	1,369,500	1,483,500	8.32	408.25	2.67		
Short-Covering ↓ Open Interest	↑ Price						
Script	Prev. OI	Cur. OI	% Chg. OI	LTP	Price % Chg		
COALINDIA	20,420,400	19,159,000	-6.18	282.90	1.25		
BRITANNIA	360,800	335,800	-6.93	3432.90	1.75		
CAIRN	22,305,500	20,583,500	-7.72	287.20	1.68		
IBREALEST	19,870,000	18,130,000	-8.76	137.40	1.74		
Fresh Shorts ↑ Open Interest ↓ P	Fresh Shorts ↑ Open Interest → Price						
Script	Prev. OI	Cur. OI	% Chg. OI	LTP	Price % Chg		
JINDALSTEL	38,412,000	44,811,000	16.66	112.90	-5.29		
AMBUJACEM	12,225,000	13,377,500	9.43	241.30	-0.17		
SHREECEM	22,650	23,900	5.52	17625.50	-0.42		
PNB	49,574,000	51,933,000	4.76	151.70	-1.20		
Long Unwinding ◆ Open Interest	→ Price						
Script	Prev. OI	Cur. OI	% Chg. OI	LTP	Price % Chg		
M&M	4,558,000	4,469,500	-1.94	1262.70	-0.25		
INDIANB	1,276,000	1,250,000	-2.04	254.65	-1.30		
IFCI	73,612,000	71,852,000	-2.39	28.25	-0.53		
JETAIRWAYS	5,402,000	5,223,000	-3.31	482.05	-0.26		



Disclaimer:

The Information provided by SMS or in newsletter or in any document has been prepared by Shah Investor's Home Ltd (SIHL). The Information provided by SMS or in newsletter does not constitute an offer or solicitation for the purchase or sale of any financial instrument or as an official confirmation of any transaction. The information contained herein is from publicly available data or other sources believed to be reliable, but we do not represent that it is accurate or complete and it should not be relied on as such. SIHL or any of its affiliates/ group companies shall not be in any way responsible for any loss or damage that may arise to any person from any inadvertent error in the information contained in this report or SMS. This Information provided by SMS, reports or in newsletter is provided for assistance only and is not intended to be and must not alone be taken as the basis for an investment decision. The user assumes the entire risk of any use made of this information. Each recipient of this Information provided by SMS, report or in newsletter should make such investigation as it deems necessary to arrive at an independent evaluation of an investment in the securities of companies referred to in this information provided by SMS, report or in newsletter (including the merits and risks involved), and should consult his own advisors to determine the merits and risks of such investment. The investment discussed or views expressed may not be suitable for all investors. This information is strictly confidential and is being furnished to you solely for your information.

The information should not be reproduced or redistributed or passed on directly or indirectly in any form to any other person or published, copied, in whole or in part, for any purpose. The information provided by report or SMS is not directed or intended for distribution to, or use by, any person or entity who is a citizen or resident of or located in any locality, state, country or other jurisdiction, where such distribution, publication, availability or use would be contrary to law, regulation or which would subject SIHL and affiliates/ group companies to any registration or licensing requirements within such jurisdiction. The distribution of this Information provided by SMS or in newsletter in certain jurisdictions may be restricted by law, and persons in whose possession this Information provided by SMS or in newsletter comes, should inform themselves about and observe, any such restrictions. The information given or Information provided by SMS, report or in newsletter is as of the date of the issue date of report or the date on which SMS provided and there can be no assurance that future results or events will be consistent with this information. This information is subject to change without any prior notice. SIHL reserves the right to make modifications and alterations to this statement as may be required from time to time. However, SIHL is under no obligation to update or keep the information current.

Nevertheless, SIHL is committed to providing independent and transparent recommendation to its client and would be happy to provide any information in response to specific client queries. Neither SIHL nor any of its affiliates, group companies, directors, employees, agents or representatives shall be liable for any damages whether direct, indirect, special or consequential including lost revenue or lost profits that may arise from or in connection with the use of the information. Past performance is not necessarily a guide to future performance. The disclosures of interest statements incorporated in the Information provided by SMS, report or in newsletter are provided solely to enhance the transparency and should not be treated as endorsement of the views expressed in the report. The analyst for this report certifies that all of the views expressed in this report accurately reflect his or her personal views about the subject company or companies and its or their securities, and no part of his or her compensation was, is or will be, directly or indirectly related to specific recommendations or views expressed in this report.

About Us:

Shah Investor's Home Ltd (SIHL) is an ISO 9001:2008 Certified financial Services Company established in 1994 at Ahmadabad, Gujarat. Customer satisfaction is guaranteed through our diversified product portfolio, professional management and customer first attitude. SIHL was the first broking house in Gujarat with membership in National Securities Depository Ltd (NSDL) and was the first broking name providing services in NSE F&O in Ahmedabad. Today, SIHL ranks among the top most players in Gujarat in retail stock broking area with 45 branches, 350 franchisee across India and providing service to more than 1,25,000 clients.